The Annual Quality Assurance Report (AQAR) of the IQAC

2014-15



Submitted By

D V S College of Arts and Science,

(Affiliated to Kuvempu University)

(Re Accredited by NAAC at the Grade 'B' with CGPA 2.81)

Sir M V Road, Post Box No. 81, Shimoga - 577201. Karnataka

То

National Assessment and Accreditation Council

Bangalore

The Annual Quality Assurance Report (AQAR) of the IQAC

All NAAC accredited institutions will submit an annual self-reviewed progress report to NAAC, through its IQAC. The report is to detail the tangible results achieved in key areas, specifically identified by the institutional IQAC at the beginning of the academic year. The AQAR will detail the results of the perspective plan worked out by the IQAC. (*Note: The AQAR period would be the Academic Year. For example, July 1, 2012 to June 30, 2013*)

Part – A

Mobile:	9242443083		
Name of the IQAC Co-ordinator:	DR. H T KRISHNAMURTHY		
Mobile:	9449573440		
IQAC e-mail address:	iqac@dvsdegreecollege.org		
1.3 NAAC Track ID (For ex. MHCO	OGN 18879)		
OR			
OK			
1.4 NAAC Executive Committee No. (For Example EC/32/A&A/143 da This EC no. is available in the rig	<i>ited 3-5-2004.</i> EC(SC)/04/RAR/81		

1.5 Website address:

www.dvsdegreecollege.org

Web-link of the AQAR:

of your institution's Accreditation Certificate)

http://www.dvsdegreecollege.or g/AQAR2014-15.doc

For ex. http://www.ladykeanecollege.edu.in/AQAR2012-13.doc

1.6 Accreditation Details

Sl. No.	Cycle	Grade	CGPA	Year of	Validity
51. INU.	Cycle	Grade	CULA	Accreditation	Period
1	1 st Cycle	3 star		2001	2006
2	2 nd Cycle	B+	765	2007	2012
3	3 rd Cycle	В	2.81	2014	2019
4	4 th Cycle				

1.7 Date of Establishment of IQAC :

DD/MM/YYYY

14-08-2004

1.8 Details of the previous year's AQAR submitted to NAAC after the latest Assessment and Accreditation by NAAC (*(for example AQAR 2010-11submitted to NAAC on 12-10-2011)*

3rd cycle accreditation process was completed in 2014 December.

i.	AQAR	(DD/MM/YYYY)4
ii.	AQAR	(DD/MM/YYYY)
iii.	AQAR	(DD/MM/YYYY)
	+ O + D	

- iv. AQAR_____(DD/MM/YYYY)
- 1.9 Institutional Status Deemed Private State Central University Affiliated College Yes No **Constituent College** Yes No Autonomous college of UGC Yes No Regulatory Agency approved Institution Yes No (eg. AICTE, BCI, MCI, PCI, NCI) Type of Institution Co-education Men Women Urban Rural Tribal **Financial Status** UGC 2(f) UGC 12B Grant-in-aid Grant-in-aid + Self Financing **Totally Self-financing** ✓ 1.10 Type of Faculty/Programme PEI (Phys Edu) Commerce Arts Law Science ./ TEI (Edu) Engineering Health Science Management Others (Specify) BCA KUVEMPU UNIVERSITY 1.11 Name of the Affiliating University (for the Colleges)

1.12 Special status conferred by Central/ State Government-- UGC/CSIR/DST/DBT/ICMR etc

Autonomy by State/Central Govt. / University	-		
University with Potential for Excellence	-	UGC-CPE	-
DST Star Scheme	-	UGC-CE	-
UGC-Special Assistance Programme	-	DST-FIST	-
UGC-Innovative PG programmes	-	Any other (Specify)	-
UGC-COP Programmes	-		
2. IQAC Composition and Activit	ies		
2.1 No. of Teachers	5		
2.2 No. of Administrative/Technical staff	2		
2.3 No. of students	3		
2.4 No. of Management representatives	2		
2.5 No. of Alumni	2		
2. 6 No. of any other stakeholder and	3		
community representatives	-		
2.7 No. of Employers/ Industrialists	1		
2.8 No. of other External Experts	2		
2.9 Total No. of members	20		

4

2.10 No. of IQAC meetings held

2.11 No. of meetings with various stakeholders: No. 4 Faculty 5	
Non-Teaching Staff Students 2 Alumni 2 Others 1	
2.12 Has IQAC received any funding from UGC during the year? Yes 🖌 No	
If yes, mention the amount 3,00,000	
2.13 Seminars and Conferences (only quality related)	
(i) No. of Seminars/Conferences/ Workshops/Symposia organized by the IQAC	
Total Nos. 0 International 0 National 0 State 0 Institution Level 0)
(ii) Themes NA	
2.14 Significant Activities and contributions made by IQAC	
1. Internal Exam reform	
2. Orientation programme for 1st semester	
students 3. Exit meeting for 6th semester students	
5. Exit meeting for our semester students	

2.15 Plan of Action by IQAC/Outcome

The plan of action chalked out by the IQAC in the beginning of the year towards quality

enhancement and the outcome achieved by the end of the year *

	Plan of Action	Achievements
	1. Academic Audit of Teachers	Executed
	2. Continuous Evaluation	Executed
	* Attach the Academic Calendar of the year as	s Annexure.
2.15	Whether the AQAR was placed in statutory body	Yes No
	Management Syndicate	Any other body

Provide the details of the action taken

1.	Work audit for Non teaching -		Executed
2.	Continue evaluation -		Executed
3.	Feedback system		Executed

Criterion – I

I. Curricular Aspects

1.1 Details about Academic Programmes

Level of the Programme	Number of existing Programmes	Number of programmes added during the year	Number of self-financing programmes	Number of value added / Career Oriented programmes
PhD				
PG				
UG	3	0	1	0
PG Diploma				
Advanced Diploma				
Diploma				
Certificate				
Others				
Total	3	0	1	0
Interdisciplinary				
Innovative				

1.2 (i) Flexibility of the Curriculum: CBCS/Core/Elective option / Open options (ii) Pattern of programmes:

	Pattern	Number of programmes
	Semester	3
	Trimester	
	Annual	
1.3 Feedback from stakeholders* (On all aspects)	Alumni Pare	ents Employers Students
Mode of feedback :	Online Manu	al Co-operating schools (for PEI)

1.4 Whether there is any revision/update of regulation or syllabi, if yes, mention their salient aspects.

1.5 Any new Department/Centre introduced during the year. If yes, give details.

NO

Criterion – II

2. Teaching, Learning and Evaluation

2.1 Total No. of permanent faculty

	Total	Asst. Professors	Associate Professors	Professors	Others
-	25	3	22		

2.2 No. of permanent faculty with Ph.D.

2.3 No. of Faculty Positions Recruited (R) and Vacant (V) during the year

Asst.		Associate		Professors		Others		Total	
Profes	sors	Profess	ors						
R	V	R	V	R	V	R	V	R	V
3			2						

2.4 No. of Guest and Visiting faculty and Temporary faculty

_	
	26

Unit Test

2.5 Faculty participation in conferences and symposia:

No. of Faculty	International level	National level	State level
Attended	2	7	7
Presented papers	2	5	4
Resource Persons		3	4

07

2.6 Innovative processes adopted by the institution in Teaching and Learning:

Teaching through Theater activities, Films and National science day celebration

- 2.7 Total No. of actual teaching days during this academic year
- 240
- 2.8 Examination/ Evaluation Reforms initiated by the Institution (for example: Open Book Examination, Bar Coding, Double Valuation, Photocopy, Online Multiple Choice Questions)
- 2.9 No. of faculty members involved in curriculum restructuring/revision/syllabus development as member of Board of Study/Faculty/Curriculum Development workshop
- 2.10 Average percentage of attendance of students

90 %

3

2.11 Course/Programme wise

distribution of pass percentage :

Title of the Programme	Total no. of students	Division					
Tiogramme	appeared	Distinction %	I %	II %	III %	Pass %	
BA	341	10	79	63	166	93	
BSC	522	22	310	91	61	92.72	
BCA	128	05	72	05	43	97.65	

2.12 How does IQAC Contribute/Monitor/Evaluate the Teaching & Learning processes :

2.13 Initiatives undertaken towards faculty development

Faculty / Staff Development Programmes	Number of faculty benefitted
Refresher courses	
UGC – Faculty Improvement Programme	
HRD programmes	
Orientation programmes	1
Faculty exchange programme	1
Staff training conducted by the university	
Staff training conducted by other institutions	
Summer / Winter schools, Workshops, etc.	
Others	

2.14 Details of Administrative and Technical staff

Category	Number of Permanent Employees	Number of Vacant Positions	Number of permanent positions filled during the Year	Number of positions filled temporarily
Administrative Staff	9	8		6
Technical Staff	11	10		4

Criterion – III

3. Research, Consultancy and Extension

3.1 Initiatives of the IQAC in Sensitizing/Promoting Research Climate in the institution

- 1. IQAC Co-ordinator himself conducted one minor project in last two years.
- 2. IQAC propagate various research grants available at UGC as well as other agencies.

3.2 Details regarding major projects

	Completed	Ongoing	Sanctioned	Submitted
Number				
Outlay in Rs. Lakhs				

3.3 Details regarding minor projects

	Completed	Ongoing	Sanctioned	Submitted
Number	2	2		2
Outlay in Rs. Lakhs				

3.4 Details on research publications

	International	National	Others
Peer Review Journals	4		
Non-Peer Review Journals			
e-Journals			
Conference proceedings	2	2	

3.5 Details on Impact factor of publications:

Range	3.3-4.7	Average	4	h-index	11	Nos. in SCOPUS/Google scholar	410

3.6 Research funds sanctioned and received from various funding agencies, industry and other organisations

Nature of the Project	Duration Year	Name of the funding Agency	Total grant sanctioned	Received
Major projects				
Minor Projects				
Interdisciplinary Projects				
Industry sponsored				
Projects sponsored by the University/ College				
Students research projects (other than compulsory by the University)				
Any other(Specify)				
Total				

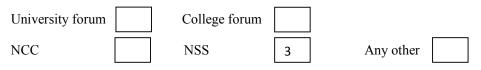
3.7 No. of books published i) W	ith ISBN No.	2	Chapters in I	Edited Bo	ooks [4		
ii) W 3.8 No. of University Department	ithout ISBN N s receiving fur							
UGC- DPE	SAP	CAS		ST-FIST BT Scher	ne/fun	ds		
3.9 For colleges Auton INSPI		CPE CE		BT Star S 1y Other				
3.10 Revenue generated through consultancy								
3.11 No. of conferences	Level	Internationa	l National	State	Univ	ersity	College	
organized by the Institution	Number							
organized by the institution	Sponsoring agencies							
3.12 No. of faculty served as expe	erts chairnerso	ns or resource	nersons	12				
	-		- <u> </u>			. г		
3.13 No. of collaborations	Internatio	onal	National		Any of	ther		
3.14 No. of linkages created durin	ng this year							
3.15 Total budget for research for	current year in	n lakhs :						
From Funding agency	From	Management	of University	y/College	;]	
Total								
3.16 No. of patents received this	year Type	e of Patent		Nu	nber			
-	Nationa		Applied	1,41				
	Interna	tional –	Granted Applied Granted					
	C		Applied					
Commercialised Granted								

3.17 No. of research awards/ recognitions received by faculty and research fellows Of the institute in the year

Total	International	National	State	University	Dist	College

3.18 No. of faculty from the Institution who are Ph. D. Guides and students registered under them				
3.19 No. of Ph.D. awarded by faculty from the Ins	titution	0		
3.20 No. of Research scholars receiving the Fellow	vships (Newly enr	rolled + ex	kisting ones)	
JRF SRF	Project Fellows		Any other	
3.21 No. of students Participated in NSS events:				
	University level	5	State level	
	National level		International level	
3.22 No. of students participated in NCC events:				
	University level		State level	2
	National level	6	International level	1
3.23 No. of Awards won in NSS:				
	University level		State level	
	National level		International level	
3.24 No. of Awards won in NCC:				
	University level		State level	
	National level		International level	

3.25 No. of Extension activities organized



3.26 Major Activities during the year in the sphere of extension activities and Institutional Social Responsibility

- NSS annual camp.
- Road safety awareness programme.
- Blood donation camp
- Painting to trees
- Legal awareness programme
- Youth day celebration.
- Traditional day celebration
- Cultural day celebration.

Criterion – IV 4. Infrastructure and Learning Resources

4.1 Details of increase in infrastructure facilities:

Facilities	Existing	Newly created	Source of Fund	Total
Campus area	2327	0		2327
	Sq mts			Sq mts
Class rooms	37	0		37
Laboratories	9			9
Seminar Halls	2			2
No. of important equipments purchased $(\geq 1-0 \text{ lakh})$ during the current year.	15	0		15
Value of the equipment purchased during the year (Rs. in Lakhs)	0	0		0
Others				

4.2 Computerization of administration and library

Automation of administration and Library

4.3 Library services:

	Existing		Newly	v added	Total	
	No.	Value	No.	Value	No.	Value
Text Books	11320	53732.00	11342	54992.00	11342	54992.00
Reference Books	29933	2823601	30223	2943293	30223	2943293
e-Books						
Journals	26	39850	00	00	26	39850
e-Journals						
Digital Database						
CD & Video						
Others (specify)						

4.4 Technology up gradation (overall)

	Total Computers	Computer Labs	Internet	Browsing Centres	Computer Centres	Office	Depart- ments	Others
Existing	49	24	24	0	24	7	10	6
Added	11	10	10	0	10	0	3	0
Total	60	34	34	0	34	7	13	6

4.5 Computer, Internet access, training to teachers and students and any other programme for technology upgradation (Networking, e-Governance etc.)

Computer access to Non Teaching

- 4.6 Amount spent on maintenance in lakhs :
 - i) ICT
 ii) Campus Infrastructure and facilities 3,02,786
 iii) Equipments 6,70,769
 iv) Others 11,62,975

 Total : 2136530

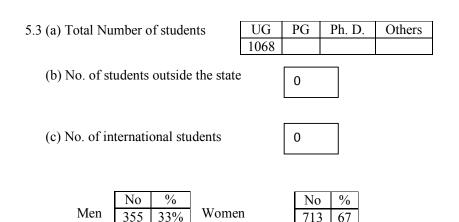
Criterion – V 5. Student Support and Progression

5.1 Contribution of IQAC in enhancing awareness about Student Support Services

- 1. Conducting orientation programme for fresh students
- 2. Exit meeting for 6th semester students
- 3. Parent teacher meeting.
- 4. Conducting various types of work shops, seminar, compitation to help students.
- 5. Support for slow learners.
- 6. Publication of student magazine.
- 7. Skill development (spoken English, computer education)

5.2 Efforts made by the institution for tracking the progression

- 1. Self appraisal
- 2. Students counseling
- 3. Feedback from students
- 4. Suggestion Box
- 5. Career guidance
- 6. Prathibha Puraskara
- 7. Conducting bridge and remedial class



Last Year							Т	his Yea	ır		
General	SC	ST	OBC	Physically Challenged	Total	Genera 1	SC	ST	OBC	Physically Challenged	Total
138	152	43	701	4	1038	135	161	41	727	4	1068

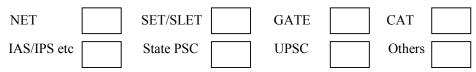
Demand ratio

Dropout % 0.055

5.4 Details of student support mechanism for coaching for competitive examinations (If any)

No. of students beneficiaries	

5.5 No. of students qualified in these examinations



5.6 Details of student counselling and career guidance

- 1. Work shop on communication skill
- 2. Guidence to face compitative examination
- 3. Apptitude test
- 4. Workshop on Communication English
- 5. Two day workshop on personality development
- 6. Co ordination of women cell
- 7. The students in need of psychological counseling or any other type of social counseling are also properly attended.

No. of students benefitted

345	

5.7 Details of campus placement

	Off Campus		
Number of Organizations Visited	Number of Students Participated	Number of Students Placed	Number of Students Placed
3	70	33	5

5.8 Details of gender sensitization programmes

- 1. Activities of Women study centre
- 2. Concentration for Women empowerment
- 3. Scope for improvements of women

5.9 Students Activities

5.9.1 No. of students participated in Sports, Games and other events

	State/ University level	3	National level		International level	
	No. of students participa	ated in cul	tural events			
	State/ University level	26	National level		International level	
5.0.0		1				
5.9.2 Sports	No. of medals /awards v : State/ University level	von by stu	National level	Games and	l other events International level	
	,,,,,,	4				
Cultura	l: State/ University level	4	National level		International level	

5.10 Scholarships and Financial Support

	Number of students	Amount
Financial support from institution	61	60227
Financial support from government	243	969253
Financial support from other sources		
Number of students who received International/ National recognitions	12	120000

5.11 Student organised / initiatives

Fairs	: State/ University level		National level		International level			
Exhibition	: State/ University level		National level		International level			
5.12 No. of social initiatives undertaken by the students								
5.13 Major grievances of students (if any) redressed:								

Criterion – VI

6. Governance, Leadership and Management

6.1 State the Vision and Mission of the institution

Vision :

• To strive to become an institution of excellance in the field of Higher Education, to provide value-based, career oriented education to ensure integrated development of human potential for the service of Mankind.

Mission :

- Our mission is to realise our vision through
- Promoting and facilitating education in conformity with the statutory and regulatory requirements
- Planning and establishing necessary infrastructure and learning resourses.
- Supporting faculty development programmes and continuing education programmes.
- Initiating and sustaining meaningful research activity.
- Promoting institution-industry interaction and collaboration at all levels.
- Ensuring harmonious and mutually rewarding relationships among all stake holders of the institution.
- 6.2 Does the Institution has a management Information System

- 6.3 Quality improvement strategies adopted by the institution for each of the following:
 - 6.3.1 Curriculum Development
 - 1. Implementing BOS recommendation
 - 2. Conducting workshop
 - 3. Conducting work book

- 6.3.2 Teaching and Learning
 - 1. ICT
 - 2. Internet
 - 3. Digital Books
 - 4. As the co ordinator of IQAC is in live contact with each department, teachers and students, he/she is able to analize and understand the need of institution,teachers and students.
- 6.3.3 Examination and Evaluation
 - 1. Computerized
 - 2. Internal evaluation
 - 3. Absentees in exam reporting on line
 - 4. Internal marks & practical marks on line
- 6.3.4 Research and Development

Support to students to paper presentation in various level

6.3.5 Library, ICT and physical infrastructure / instrumentation

Imporved

- 6.3.6 Human Resource Management
 - 1. Various committees
 - 2. Continuous monitoring by Management
- 6.3.7 Faculty and Staff recruitment

Appointed by Management through selection committee

6.3.8 Industry Interaction / Collaboration

Placement activites

6.3.9 Admission of Students

Merit and according to Government policy.	

6.4 Welfare schemes for

Teaching	yes
Non teaching	yes
Students	yes

6.5 Total corpus fund generated

6.6 Whether annual financial audit has been done

Yes	✓	No
-----	---	----

6.7 Whether Academic and Administrative Audit (AAA) has been done?

Audit Type	External		Internal	
	Yes/No	Agency	Yes/No	Authority
Academic				
Administrative				

6.8 Does the University/ Autonomous College declares results within 30 days?

For UC	Programmes
10100	J I IOGI anni Co

Yes	✓	No	
			L

For PG Programmes

No

6.9 What efforts are made by the University/ Autonomous College for Examination Reforms?

NA

6.10 What efforts are made by the University to promote autonomy in the affiliated/constituent colleges?

Yes

NA

6.11 Activities and support from the Alumni Association

Annual meeting organised

6.12 Activities and support from the Parent – Teacher Association

- 1. Parents Teachers meeting conducted
- 2. Feedback from the Parents

6.13 Development programmes for support staff

- 1. Computer training
- 2. Language proficiency programme

6.14 Initiatives taken by the institution to make the campus eco-friendly

- 1. Eco friendly campus
- 2. Water harvesting
- 3. Installation of Solar lights

Criterion – VII

7. Innovations and Best Practices

- 7.1 Innovations introduced during this academic year which have created a positive impact on the functioning of the institution. Give details.
 - 1. Eco friendly campus
 - 2. Teaching through Drama & Theater activities
- 7.2 Provide the Action Taken Report (ATR) based on the plan of action decided upon at the beginning of the year

Yes as per plan

7.3 Give two Best Practices of the institution (please see the format in the NAAC Self-study Manuals)

- 1. Film club and Ranga Shikshana Kendra
- 2. Student Counselling

*Provide the details in annexure (annexure need to be numbered as i, ii,iii)

Yes

7.4 Contribution to environmental awareness / protection

- 1. Rain Water harvesting
- 2. Installation of Solar lights
- 3. Green campus

7.5 Whether environmental audit was conducted?

No

7.6 Any other relevant information the institution wishes to add. (for example SWOT Analysis)

8. Plans of institution for next year

- 1. Preparation for Golden jubilee celebration
- 2. Preparation to open PG course
- 3. Planning to start open university study centre
- 4. E attendance
- 5. E content up loading
- 6. E feedback from students
- 7. More seminar and conference to be conducted.

Name Dr.H T Krishnamurthy

Name Dr. Geetha

Signature of the Coordinator, IQAC

Signature of the Chairperson, IQAC

Academic Calendar

Academic year : 2014 – 15

Events	Date	
Odd Semester : 2014 – 15 (First Term)		
Admission Process :	01-06-2014 to 30-06-2014	
Date of Notification	01-06-2014	
Date of Issue and Return of application	10 Days From the date of notification	
Last Date of Admission	30-06-2014	
College Reopen Date	01-07-2014	
Induction Program for First BA, B.Sc, BCA	First week of July – 2014	
I Internal Assessment Test	Last week of August – 2014	
II Internal Assessment Test	Last week of September – 2014	
III Internal Assessment Test	Second week of October – 2014	
Practical Examination Dates	Last week of October – 2014	
Term Days Closing Date	31-10-2014	
Examination, Valuation and Midterm Vacation	01-11-2014 to 31-12-2014	
Even Semeste	r : 2012 – 13 (Second Term)	
College Reopen Date	01-01-2015	
NSS Camp	First week of February – 2015	
I Internal Assessment Test	Last week of February – 2015	
II Internal Assessment Test	Last week of March – 2015	
III Internal Assessment Test	Second week of April – 2015	
Practical Examination Dates	15-04-2015 to 30-04-2015	
Term Days Closing Date	30-04-2015	
Examination, Valuation and Vacation	06-05-2015 to 17-06-2015	